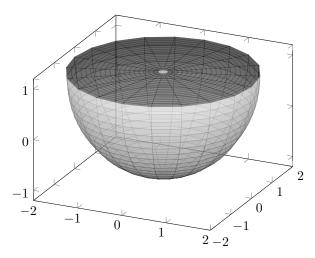
## Annie's Survival Kit 2 - Math 324

1. (10 points) (a) (7 points) Switch the order of integration of  $\int_{-2}^{2} \int_{-\sqrt{4-y^2}}^{\sqrt{4-y^2}} \int_{-\sqrt{4-x^2-y^2}+1}^{1} 1 \, dz \, dx \, dy$  to  $dr \, d\theta \, dz$ .

**Answer:** Since  $z_{\min}(x,y) = -\sqrt{4-x^2-y^2} + 1$  and  $z_{\max} = 1$ , the region is bounded below by the sphere  $x^2 + y^2 + (z-1)^2 = 4$  (i.e. a sphere of radius two centered at (0,0,1)) and above by z=1. Thus, the region is some part of the bottom hemisphere of the ball of radius two centered at (0,0,1). To know which part, we must look at the projection of the region onto the xy-plane. Since  $x_{\min}(y) = -\sqrt{4-y^2}$ ,  $x_{\max}(y) = \sqrt{4-y^2}$ ,  $y_{\min} = -2$  and  $y_{\max} = 2$ , the projection is the disk of radius two centered at the origin. Therefore, the region is the whole bottom hemisphere of the ball.



Switching to  $dr d\theta dz$ , we hit our region with planes  $z=z_0$  for  $-1 \le z_0 \le 1$ . The intersection of  $z=z_0$  and our half-ball is a full disk of radius  $\sqrt{4-(z_0-1)^2}$  (since  $x^2+y^2+(z-1)^2=4$  becomes  $r^2+(z-1)^2=4$  in polar coordinates). Finally, dz dx dy becomes  $r dr d\theta dz$ . Therefore, we obtain

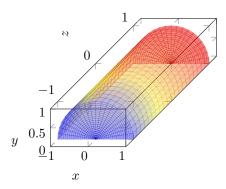
$$\int_{-1}^{1} \int_{0}^{2\pi} \int_{0}^{\sqrt{4-(z-1)^2}} r \, dr \, d\theta \, dz.$$

(b) (3 points) Knowing that  $\int \int \int_R 1 \, dV$  calculates the volume of a region R, solve the previous triple integral without doing any calculations.

**Answer:** Since  $\int \int \int_R 1 \, dV$  calculates the volume of R, the previous triple integral calculates the volume of a half-ball of radius two:  $\frac{1}{2} \cdot \frac{4\pi 2^3}{3} = \frac{16\pi}{3}$ .

2. (10 points) Switch the order of integration of  $\int_0^{\pi} \int_0^1 \int_{-1}^1 zr^3 dz dr d\theta$  to dy dx dz.

**Answer:** Since  $z_{\min}(r,\theta) = -1$  and  $z_{\max}(r,\theta) = 1$ , the region is bounded below by the plane z = -1 and above by the plane z = 1. Since the projection onto the  $r\theta$ -plane (or, if you prefer, the xy-plane) is a half-disk of radius one that sits in  $y \geq 0$ , the region is a solid half-cylinder of height two (between  $-1 \leq z \leq 1$ ) sitting in  $y \geq 0$ .



Switching to  $dy\,dx\,dz$ , fixing some x and z, I get a line that enters the region through the plane y=0 and comes out on the cylinder where  $y=\sqrt{1-x^2}$  (since the cylinder has equation  $x^2+y^2=1$ ). Projecting my half-cylinder onto the xz-plane, I get the square bounded by  $-1 \le x \le 1$  and  $-1 \le z \le 1$ . Finally, since  $dy\,dx\,dz=r\,dz\,dr\,d\theta$ , we obtain

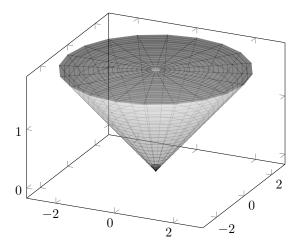
$$\int_{-1}^{1} \int_{-1}^{1} \int_{0}^{\sqrt{1-x^2}} z(x^2 + y^2) \, dy \, dx \, dz.$$

3. (10 points) Consider a solid cone of height  $\sqrt{3}$  with a 120° vertex angle. Its density at point P is equal to the distance from P to the central axis of the cone. Set up the integrals for the mass of the cone using cylindrical coordinates in two different orders:  $dz dr d\theta and dr d\theta dz$ . Do not evaluate those integrals.

Hints:

- Choose and place the coordinate system to get the easiest integral possible.
- The mass of a solid region R with density  $\delta$  is  $\iint_R \delta dV$ .
- If the cone has a  $\frac{2\pi}{3}$  vertex angle (the angle between its sides), what is the slope of its sides? How does the slope fit into the equation for a cone?

**Answer:** The easiest way to place the coordinate system is to put the vertex at the origin and center the cone opening up around the z-axis. Then the slope of the sides of the cone is  $\frac{1}{\tan(\frac{\pi}{3})} = \frac{1}{\sqrt{3}}$ . So the equation of the cone is  $z = \frac{r}{\sqrt{3}}$ .



The density is equal to the distance from the z-axis, so  $\delta = r$ .

Setting the triple integral with the order  $dz dr d\theta$ , we fix r and  $\theta$  to obtain a vertical line parallel to the z-axis. If this line intersects the region, it first enters through the cone (where  $z = \frac{r}{\sqrt{3}}$  and come out through the top of the cone (where  $z = \sqrt{3}$ ). The projection of the region onto the  $r\theta$ -plane (or xy-plane), is a disk of radius 3, so the mass can be found by evaluating

$$\int_0^{2\pi} \int_0^3 \int_{\frac{r}{\sqrt{3}}}^{\sqrt{3}} r^2 \, dz \, dr \, d\theta.$$

Setting the triple integral with the order  $dr d\theta dz$ , we cut the region with planes  $z = z_0$  for  $0 \le z_0 \le \sqrt{3}$ . The intersection of  $z = z_0$  with our region is a disk of radius  $\sqrt{3}z_0$ . Therefore, the mass can also be found by evaluating

$$\int_0^{\sqrt{3}} \int_0^{2\pi} \int_0^{\sqrt{3}z} r^2 \, dz \, dr \, d\theta.$$